

REFINED LINES, EXCEPTIONAL PERFORMANCE.



Without a doubt, our Aspen Collection is stunning. Its elegant architectural lines and interior wood make it a first choice for many architects, builders and homeowners. The aluminum clad wood products have been carefully engineered for greater structural performance and resistance to air and water intrusion. This includes a PG65 performance rating for dual glazed operable casement windows up to eight feet in height.


Take a look at all the options. We think you'll find that between all the casement and awning windows and radius configurations, there's no such thing as a bad choice when it comes to our Aspen windows.

Performance And Design Reinforced With Beauty.



Aspen Casement Window

- A higher level of thermal performance.
- 1/4" steel plate added to allow larger, performance grade rated mull and stack lengths.
- PG65 performance rating for dual glazed aluminum clad wood casements up to 38"x 96" and dual glazed awnings up to 60"x 60".
- PG50 performance rating for dual glazed casements up to 42"x76" and dual glazed picture windows up to 84"x96".
- Improved lock assembly.
- Exclusive hidden locking system for clean interior lines.
- Unique lock adjustment reduces stress in large units.
- Continuous foam weather strip on frame increases air and water performance.
- Superior screen with lift rail.



Aspen Awning Window

CASEMENTS NEVER LOOKED SO CLASSIC.



Aspen casement windows give new meaning to mixing modern functionality with classic design. Rich wood interiors make an elegant statement. The hidden locking hardware stays out of sight to let the beautiful framing have full effect.

Outside, our Aspen casements come in two choices – beautiful wood exteriors protected by our exclusive CoreGuard Plus® wood preservative, or fully clad in extruded aluminum cladding that's twice as thick as roll form cladding. Every clad window comes in your choice of 70 colors and textures, with color matching available.





Beautiful all-wood exterior



Thick, durable aluminum clad exterior







The perfect choice for those who want the option of opening windows during inclement weather, our Aspen awnings are stunning alone or combined with other window configurations for a more dramatic effect and greater ventilation.

Inside, each awning window features the same luxurious wood choices as our casements, with exteriors also available in all-wood or tough aluminum cladding.

Already smart against the elements, our Aspen aluminum clad wood awning windows add greater functionality and design variety to any room.

HIDDEN HARDWARE, AN ASPEN SIGNATURE.

One of the more impressive features of these unique windows is something you can't even see. The locking hardware, normally visible on the side jambs, is elegantly hidden from sight. Even the window cranks are low-profile handles that fold into a nesting cover to stay clear of window treatments and interfere less with window lines.





Champagne

*Special order. Extended lead-time.

COLOR INSPIRED BY NATURE, DESIGNED TO LAST.



The exteriors of Aspen clad windows are fully encased in low maintenance, heavy-duty, extruded aluminum. Ours is at least twice as thick as roll-form cladding.

What's more, our finishing process leads the industry in durability and environmental safety.

Standard on nearly all colors is our environmentally friendly AAMA 2605 powder-coating, which has the color retention, surface hardness and scratch resistance necessary to withstand even the harshest conditions.

Our Textured Collection uses AAMA 2604 powder-coating to retain its rich texture.

As for colors? Nobody gives you more choices than Sierra Pacific. 70 colors and some sensational textures allow you to add warmth, a splash of cheerfulness or a new statement to your designs. We'll also custom match any color you choose.



EXTERIOR CLAD FINISHES

COLOR STAY™ COLLECTION

White 001	V Linen 032	French Linen 112	Morning Dove Gray 113	Colonial White 313	Sandstone 003	Beige 335
Tan 043	Gull Gray 007	Seawolf 044	Fashion Gray 111	Slate Gray 045	♥ Battleship Gray 321	TW Black 061
♥ Black Sable 060	Slate Blue 008	Light Blue 046	Steel Blue 114	Aqua Mist 115	Hampton Blue 323	Sage Green 005
Teal 047	Hemlock Green 048	Patina Green 051	Forest Green 049	Evergreen 009	Green 004	W Hartford Green 050
Moss 031	Greek Olive 081	Terra Cotta 053	(V) Clay 026	ICI Brown 056	Colonial Red 054	Harvest Cranberry 010
Burgundy 055	Deep Plum 116	Deep Taupe 077	♥ Antique Bronze 057	TW Brown 058	♥ Bahama Brown 309	Regal Brown 059
Brown 002	W Bronze 024	W Black 023	INIDII	STDIAL CO		Ι

TEXTURED COLLECTION



WEATHERED COLLECTION

V E2 CITTEIC	EB CCEE	ECTIOI
Weathered	Weathered	Weathered
Café Royale 104	Cocoa 105	Brown 034
Weathered	Weathered	Weathered
Bronze 078	Clay 075	Red Pepper 106
Weathered Rust 076	Weathered Basil 107	

INDUSTRIAL COLLECTION

Medium Bronze	Dark Bronze
Industrial 101	Industrial 102

PEARL METALLIC COLLECTION



METALLIC COLLECTION

Alpine Silver 062	Metallic Champagne 063	Bronze Classic 064	
Classic Copper 088	Copper Penny 065		

V Colors available in vinyl

Printing limits our ability to show colors precisely. See your local representative for actual cladding samples.

RICH. LUXURIOUS. REAL.



Beautiful, genuine wood gives Aspen window interiors the elegant touch that makes a remarkable difference to a home's interior.

Choose from our eight beautiful wood species for your window interiors. But you don't have to stop there. As long as it's workable, we'll make your windows out of almost any species.

Vertical Grain Douglas Fir

Walnut





A Premium —FACTORY FINISH

It's hard to beat a factory finish performed with state-of-the-art equipment under rigorously controlled, ultra-clean conditions.

Sierra Pacific offers two premium Ultra Coat options - a specially formulated white or black durable interior paint.

ULTRA COAT

13

White

Black

Ultra Coat and Ultra Stain finishes are a meticulous and advanced process to ensure maximum beauty of your wood window and door interiors. Yet, wood is a natural material with character, color, and grain patterns with varying densities, even in lumber taken from the same tree. Colors and stain absorption will vary widely based on the woods natural character; therefore results are not guaranteed by Sierra Pacific Windows for color or grain consistency. While not always necessary, touch up in the field of the finish should be expected.

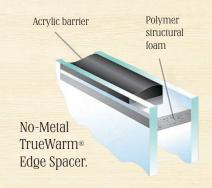
ONE OF THE MOST ENERGY-EFFICIENT WINDOWS ON THE MARKET, PERIOD.



Already recognized for its structural integrity and beauty, the Aspen clad series takes performance and energy efficiency to another level. We've achieved higher air, water and structural capabilities and improved thermal ratings, all while adding even larger sizes to our offering.

The Aspen triple glazed window with argon has a U-factor as low as .14 and meets Passive House criteria. Dual glazed reaches a U-factor of .26 with LoE²-272 and argon. These numbers are a testament to the quality and technology that go into every Aspen window.

Visit sierrapacificwindows.com for Aspen all-wood ratings & specifications.



THE ADVANTAGE OF NO-METAL SPACERS.

One of the technological advances that makes our Aspen windows perform so well are patented No-Metal TrueWarm® Edge spacers.

Many window manufacturers use aluminum spacers between their panes of glass. These conduct cold and heat, and that's not good for thermal performance.

Our no-metal warm edge spacers are 100% polymer structural foam, for excellent thermal performance and a superior seal.



PREMIUM CUSTOM GLAZING DELIVERS ON EVERY FRONT.



Along with the structural improvements in every Aspen window, you can choose the glass that's just right for you.

With one of the broadest selections of glazing options in the window industry, Sierra Pacific lets you choose exactly the right performance glass for your exact weather and environmental conditions.

You can also reduce outside noise, help block some of the sun's damaging UV rays, or even enhance your privacy.



CARDINAL LOE²-272

A dramatic improvement in comfort–summer or winter. Helps reflect the sun's heat and some of its damaging UV rays.

CARDINAL LOE³-366

With an unprecedented triple layer of silver, this is the ultimate performance glazing. It blocks even more solar heat gain and damaging UV rays while providing very clear visibility.

CARDINAL LOE³-340

This advanced triple silver glass reduces glare while providing superior insulation against heat or cold.

Cardinal Loe-180

Our choice for passive solar applications. It's ideal at capturing the sun's heat and blocking heat loss to the outside.

CARDINAL LOE-189

Thanks to energy-saving coatings on the interior surface,* this is the double pane window that gives you triple pane performance.

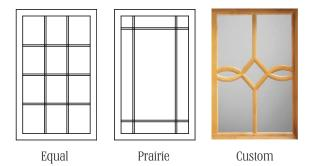
^{*}Surface #4 coatings are applied to the interior (room-side surface) of a dual pane IG unit, resulting in improved thermal performance and lower heating costs. Because the coating reflects heat back into the room, the room-side pane of glass will be slightly colder in winter, causing a higher potential for interior condensation.

SO MANY WAYS TO CUSTOMIZE YOUR NEW WINDOWS.



Traditional, contemporary, something in between, whatever your design choices, our Aspen windows have a vast range of options and details to perfectly match every room in your home.



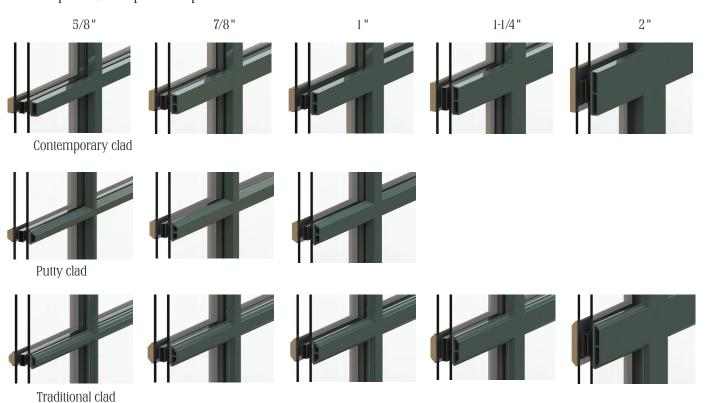


GRILLE CONFIGURATIONS.

Your Aspen grilles can add a look as unique as you like. From our standard traditional and contemporary configurations to your choice of custom designs, we're ready to bring your inspiration to light.

SIMULATED DIVIDED LITES.

We've eliminated the energy loss caused by those old-fashioned individual panes of glass. Outside, extruded aluminum bars match your cladding. Between the glass, aluminum spacers create the look of true divided lites. On the interior, bars of preservative-treated pine (or select wood species) complete the picture.



DECORATIVE GLASS

Tinted, patterned, obscure or specialty glass can be a very smart choice for specific windows in your home.



EXTERIOR TRIM PROFILES





1-5/8" Standard Brickmould (Factory Apply)

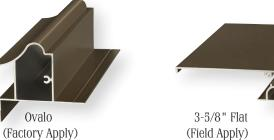




1-5/8" Flat (Field Apply)



Brickmould





7293 Brickmould (Field Apply)





1-9/16" Montana

(Field Apply)

Stucco Brickmould

EVEN YOUR SCREENS CAN BE CUSTOMIZED.

GENIUS CUSTOMIZABLE RETRACTABLE SCREENS



The best of everything. Unlike anything else on the market, these screens are there when you need them, and disappear when you don't. They're easy to install, provide quiet, smooth operation, and give protection against airborne pests.

FLEXSCREEN

Hidden and beautifully simple, FlexScreen is the first screen of its kind made of flexible spring steel to fit firmly into screen tracks. No screen frames, no hardware, just refreshingly easy installation.




Standard metal screen.




Optional premium wood-wrapped screen.

STANDARD & PREMIUM SCREENS


Choose from our standard fiberglass mesh screens, framed in aluminum that matches your hardware, or optional premium wood. Even choose your screen type, from standard fiberglass mesh to the improved visibility of BetterVue® or UltraVue $^{\text{\tiny M}}$.



Standard

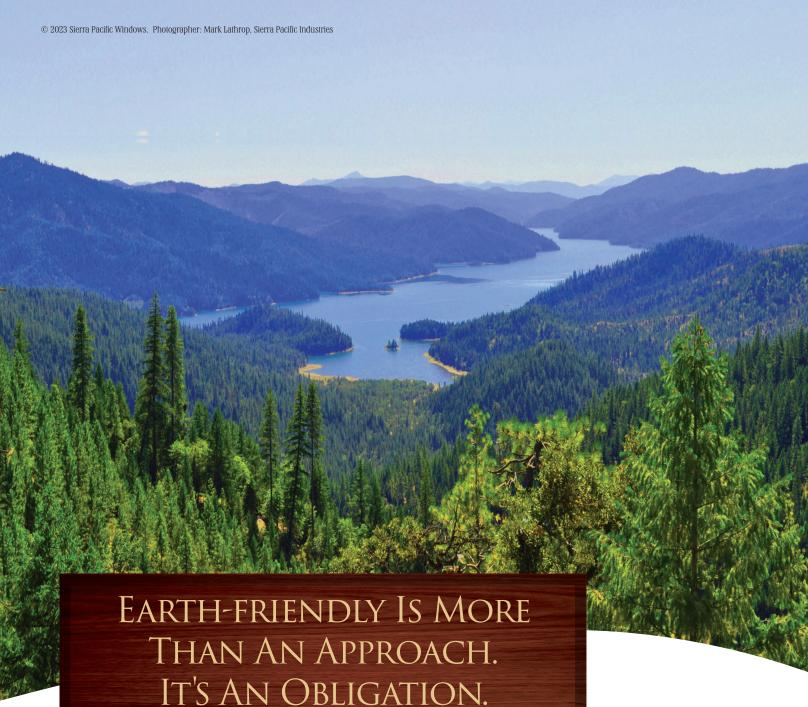






FLEXSOREEN





All the materials in the production of Sierra Pacific windows and doors are highly valued and responsibly used. This includes the select wood that comes from the more than 2 million acres of forestland owned by our parent company, Sierra Pacific Industries. Thanks to advancements in "sustained yield" forest management and timber harvesting, we will nearly triple the amount of wood growing on our lands in the next 100 years.

SierraPacificWindows.com | P.O. Box 8489, Red Bluff, CA 96080 | 800-824-7744 | A Division of



